

Your Local Suburb Guide

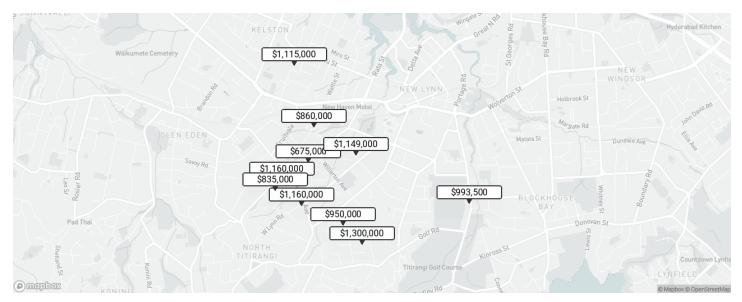


Troy Restieaux
Ray White Damerell Group Ltd
022 692 2400
troy.restieaux@raywhite.com • www.troyrealestate.co.nz

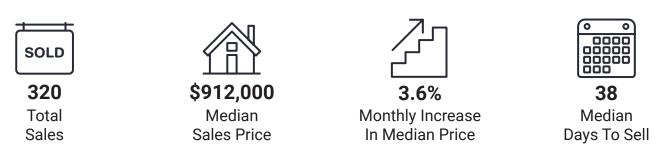


NEW LYNN

Recent Sales across all agent brands



Market Snapshot



Rental Snapshot



Overview

New Lynn, Auckland has seen property prices increase 31.2% over the past three years and increase by 1.9% in the last 12 months.

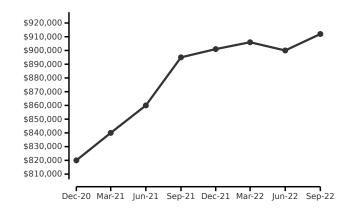
If you'd bought a home three years ago in New Lynn, Auckland you'd have paid \$695,000 in 2019, while in 2022 the same property now costs \$912,000.



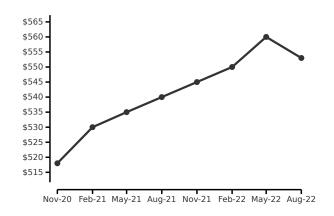


Market Performance

Median Sales Price



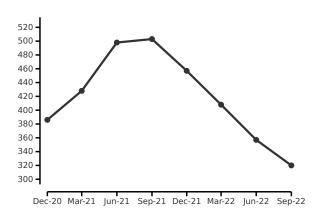
Median Rent



Suburb Comparison Median Sales Price

Green Bay	\$1,242,500
Kelston	\$995,000
Blockhouse Bay	\$1,320,000
Avondale	\$1,065,000

Number of Properties Sold



Rest Estate Without Bortlers

What's happening in our market?

Property has increased in New Lynn, Auckland with prices growing 1.9% over the past 12 months. If you're looking to buy in the area, the median sales price is currently \$912,000 compared to \$1,242,500 in nearby Green Bay and \$995,000 over in Kelston.

Sales and rentals

There have been 320 properties sold in New Lynn, Auckland over the past 12 months, totalling \$313.36m.

Homes are currently selling slower than last year at 38 days on market, compared to 29 days 12 months ago.

The rental market is performing well with a median asking rent currently of \$553 a week.

When you calculate that against the current median sales price, the rental return is currently 3.3%.

Why are these stats so important?

The default period for data capture in this report is 12 months unless otherwise stated and the report uses median prices which is the 'middle' price of a dataset captured over time. Medians are regarded statistically as more reliable than an average as it is not skewed by pricing extremes. It is always valuable to look at the types of properties that are selling in the suburb to get an understanding of the quality of homes and their features that are selling at different price points.

What's my property worth?

The information provided in this report is general in nature. Growth rates are provided for guidance and based on the historical performance of the suburb and are not a guarantee of future performance. To understand what your property is worth, don't hesitate to get in touch for a free appraisal so that we can discuss how the market's current performance is specifically relevant to your home.

Recent Sales across all agent brands

NEW LYNN



1 / 96 Titirangi Road Section: NAm²

\$675,000

05 Oct 2022 Building: 80 m²

2 Bed 1 Bath 1 Car



30 Mason Street Section: 822 m²

01 Oct 2022 Building: 123 m²

\$1,300,000 4 Bed 2 Bath 1 Car



140 Titirangi Road Section: 600 m²

28 Sep 2022 Building: NAm²

\$1,160,000

4 Bed 2 Bath 1 Car



4A Riverview Road Section: 511 m²

\$1,115,000

23 Sep 2022 Building: 144 m²

4 Bed 2 Bath 1 Car



135 Seabrook Avenue Section: 816 m²

\$1,160,000

Building: 100 m²
2 Bed 1 Bath 1 Car



145 Portage Road Section: 510 m²

etion: 510 m² Building: 90 m²

\$993,500 3 Bed 1 Bath 1 Car

Recent Sales across all agent brands

NEW LYNN

Building: NAm²



26 Gardner Avenue Section: NAm²

Building: 100 m²

\$1,149,000 3 Bed 1 Bath 1 Car



2 / 16 Arahoe Road Section: 2189 m²

\$950,000 3 Bed 1 Bath 1 Car



1 / 160A Titirangi Road Section: NAm²

16 Sep 2022 Building: 160 m²

\$835,000 3 Bed 1 Bath 1 Car



9 Stolford Crescent Section: 350 m²

\$860,000 4 Bed 2 Bath 2 Car



11 Korowha Place Section: 144 m²

\$945,000

13 Sep 2022 Building: NAm²

3 Bed 1 Bath 1 Car



1 / 86 Lynwood Road Section: 1101 m²

\$920,000 3 Bed 2 Bath 1 Car

08 Sep 2022 Building: NAm²

Building: NAm²

Recent Sales across all agent brands

NEW LYNN



2 / 169 Titirangi Road Section: 1 m²

\$1,020,750

08 Sep 2022 Building: 160 m²

3 Bed 2 Bath 2 Car



Troy Restieaux troy.restieaux@raywhite.com 022 692 2400

Ray White Damerell Group Ltd

www.troyrealestate.co.nz



Statistics shown are for a rolling 12 month period up to the end of the month. This report includes sales statistics up to 30 Sep 2022, and for rental statistics up to 31 Aug 2022. Listings photos sourced from Realestate.co.nz.

Disclaimer: This report is intended for general information purposes only. This report and the information contained in this report is under no circumstances intended to be used or considered as legal, financial or investment advice. The material in this report is obtained from various sources (including third parties) and REINZ does not warrant the accuracy, reliability or completeness of the information provided in this report. REINZ does not accept responsibility or liability for any omissions or, inaccuracies in this report or the information provided in this report, or for any losses incurred, either directly or indirectly, by any person arising from or in connection with the supply, use or misuse of the whole or any part of this report. Any third party data or analysis in this report does not necessarily represent the views of REINZ. When referring to this report or any information contained in this report, you must cite REINZ as the source of the information. REINZ reserves the right to require that you immediately withdraw from publication any document that fails to cite REINZ as the source.

POWERED BY:

